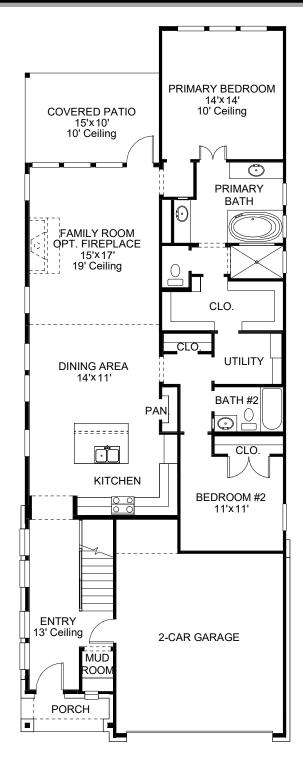
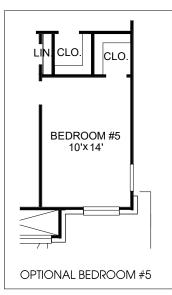
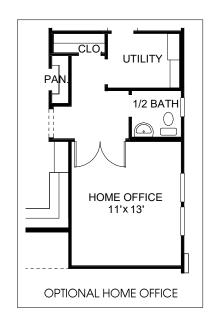
PERRY

DESIGN 2443W

This home contains approximately 2,443 square feet.*











DESIGN 2443W E-1



DESIGN 2443W E-30



DESIGN 2443W E-70

This design, as originally designed and prior to any changes you make, is estimated to yield approximately the number of square feet shown on page 1. All dimensions are approximate. Square footage may vary based on as-built dimensions, configurations, plan options and/or the method of calculation. Designs are not-to-scale, and are conceptual illustrations that may differ from construction plans or completed improvements. A design may depict features not available on all homesites or in all communities. Perry Homes reserves the right to make changes in plans and specifications, and to substitute material of similar quality. Prices, terms, promotions, plans, dimensions, features, options, amenities, elevations, designs, square footages, specifications, materials, and availability of homes or communities to change without notice or obligation. All obligations will be governed by a written contract. This design does not constitute a commitment to build a particular floor plan or home in any given community. Some floor plans, options, and/or elevations may not be available on certain homesites or in a particular community and may require additional charges. Please check with Perry Homes to verify current offerings in the communities and are considering. This rendering is the property of Perry Homes. LLC. Any reproduction or exhibition is strictly prohibited @ Perry Homes LLC. 2019

と自

DESIGN XXXXW E-1

DESIGN XXXXW E-70

Includes Stucco Front

DESIGN XXXXW E-51